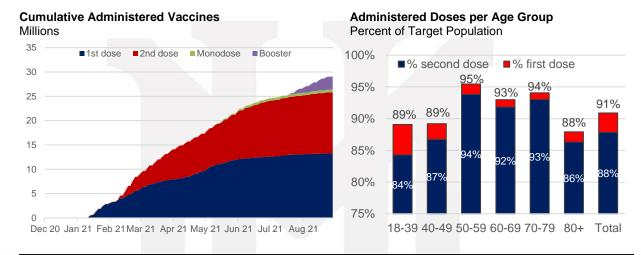


September 22<sup>nd</sup>, 2021

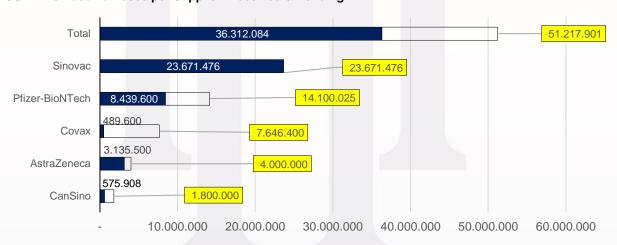
### An Update on COVID-19 in Chile

More than 26.7 million vaccines have been administered, with 88% of the target population completing the process.  $2^{nd}$  dose.



Chile has received more than 36.3 million vaccines, mostly from SINOVAC and Pfizer-BioNTech.

#### COVID-19 Vaccine Doses per Supplier: Received & Pending





#### September 22<sup>nd</sup>, 2021

Cases have reached their lowest level since last year, while PCR test positivity rate continues to decline.

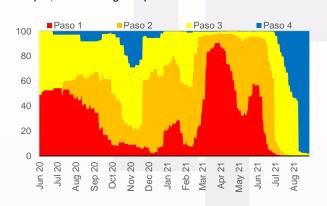
#### 

### PCR Test Positivity Rate Data through September 21st.



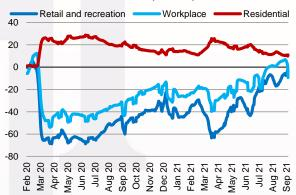
The fall in cases continues to support a gradual relaxation of mobility restricting measures; as of September 21<sup>th</sup>, 2021, no commune is in lockdown. On the other hand, more than a 98% of the population has reached the highest degree of mobility contemplated in the "paso a paso" plan.

#### Share of Population per Phase People, Data through September 21<sup>th</sup>.



#### **Nationwide Mobility**

Percent deviation with respect to pre-Covid levels



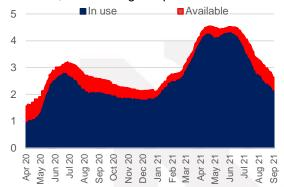


September 22<sup>nd</sup>, 2021

With fewer ICU patients and cases falling, critical bed capacity has moderated.

#### **Critical beds**

Thousands, Data through September 21th.



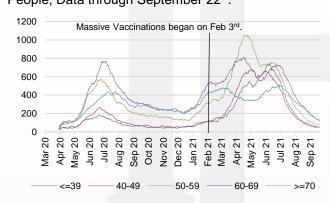
#### **COVID-19 related Deaths**

People, Data through September 21th.



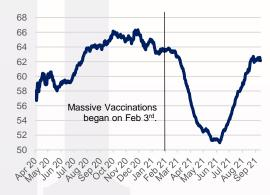
ICU patients have declined significantly over the last week across age groups. The average age of ICU patients continues to gradually increase.

# ICU patients by Age Group in Chile People, Data through September 22<sup>th</sup>.



Source: Ministry of Health

## Average Age of ICU patients in Chile Age, data through September 22<sup>th</sup>.



Source: Ministry of Science